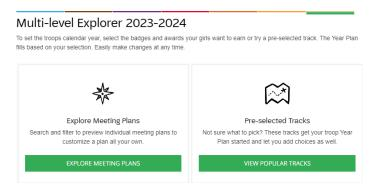
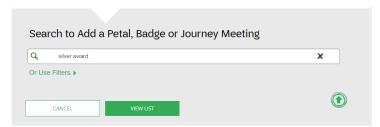


Accessing the Volunteer Toolkit (VTK) Silver Award Meeting Plans

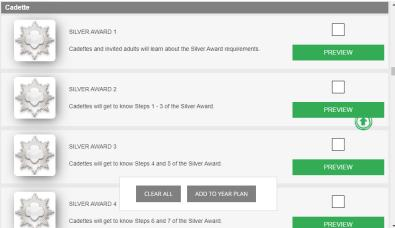
- 1. Log into your My GS account at www.gsmw.org, then navigate to the Volunteer Toolkit tab. Troop Administrators and Girl Program Mentors with a current membership and background check should have access to the VTK. Juliette Mentors can gain access to the VTK by request by emailing customercare@gsmw.org.
- 2. Once logged into the Volunteer Toolkit, using the Explore tab, click Explore Meeting Plans to open the Search bar.



3. Type Silver Award into the search bar and click View List



- 4. The Silver Award Meeting plans will appear in the options below.
- 5. From there you can preview the meetings and/or add them to your Year Plan by checking the box in each meeting tile.



- 6. Once added to your Year Plan when ready for each meeting you can plan and execute each meeting accordingly. The meeting plans include your supply list, activities and additional resources.
- 7. If you need additional support for the VTK, please email <u>customercare@gsmw.org</u>.